

#I-BEST : International Barometer of Education Staff Edition 2023

fondation * d'entreprise pour la santé publique A biannual international survey to assess health factors and the health and well-being at work of education personnel and to help improve their condition around the world.

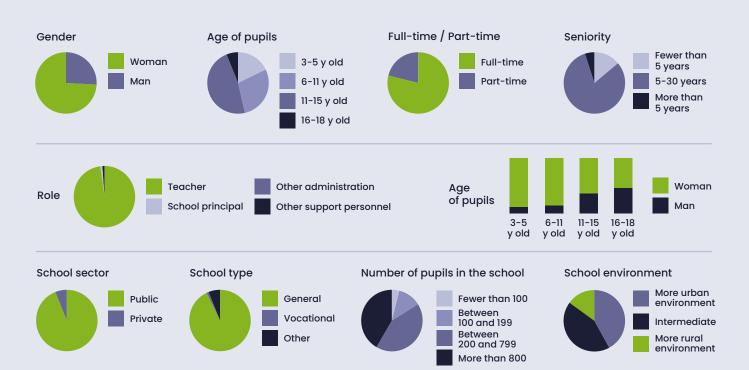
UNITED KINGDOM



Thousands of education staff* surveyed online

Between May and June 2023

Number of participants: 2,572 98% are teachers 74% are women 46% work in primary school Age ≈ 41 years old



* Online questionnaire relayed by NASUWT.

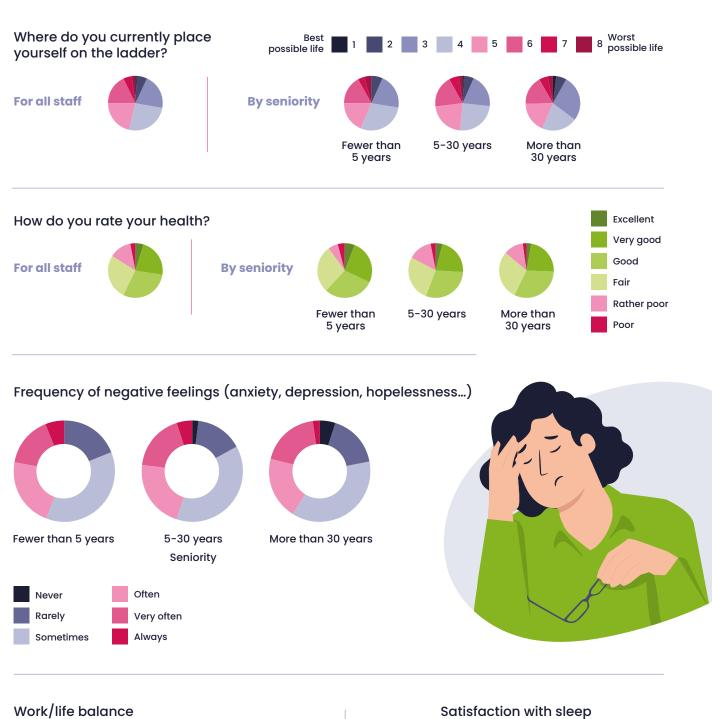
Adjustment: weighting procedure considering the gender, the age group (<30, 30-49, ≥50) and the level of education (preschool+primary, secondary). Source: OECD, 2020

All statistics presented in the report are weighted. For this 2nd edition, the survey has been opened up to several categories of staff (administrative, guidance, health, support, etc.), whereas the 1st edition in 2021 was addressed to teachers only.

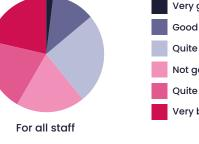


Health and well-being of education staff

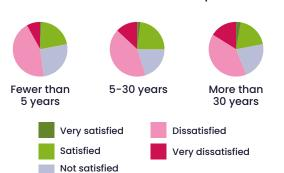
Quality of life





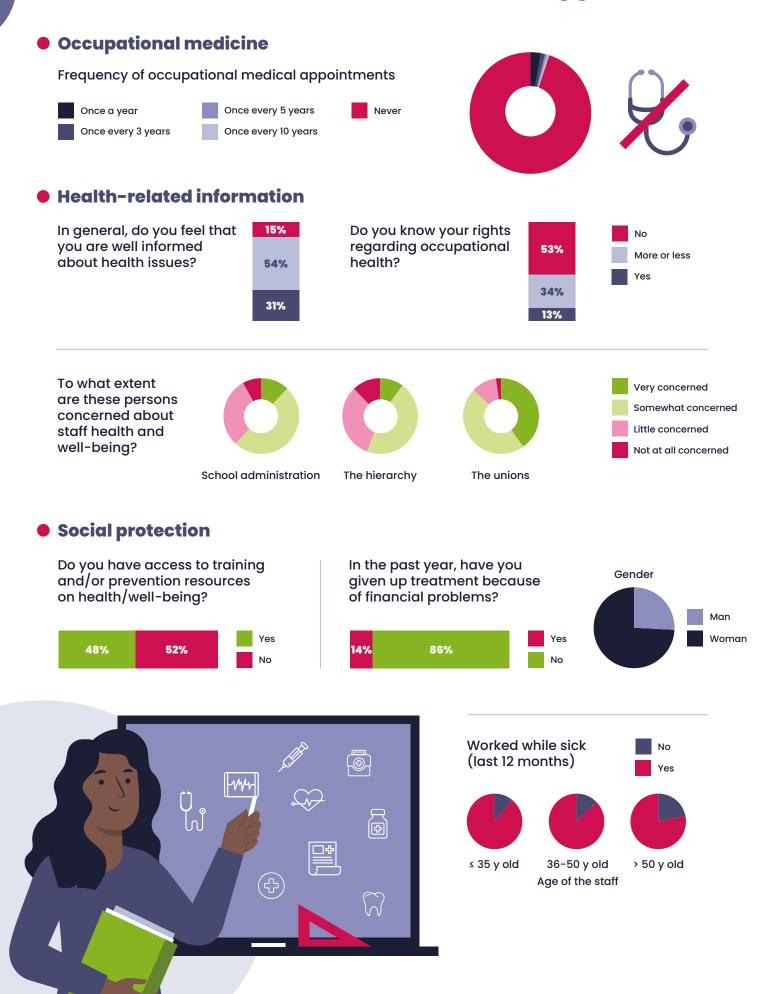






or dissatisfied

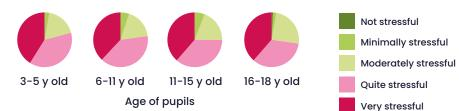
Health conditions, information and support



Working conditions

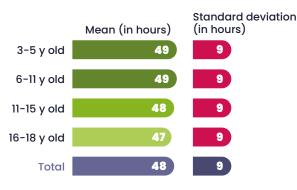
Stress at work

How stressful has your job been since the start of the school year?

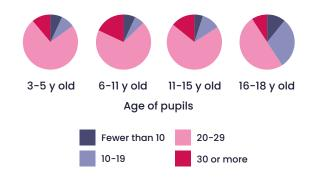


Workload

Number of actual hours worked per week

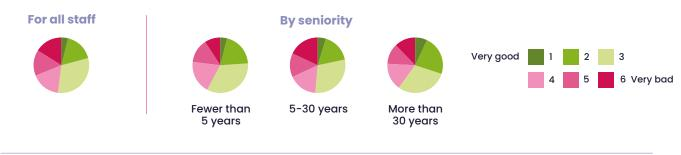


Average number of pupils in classes taught



Career development opportunities

Evaluation of the opportunities of promotion



Evaluation of the opportunities of training

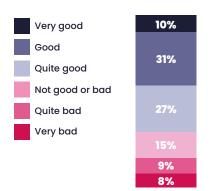


30 years

5 years

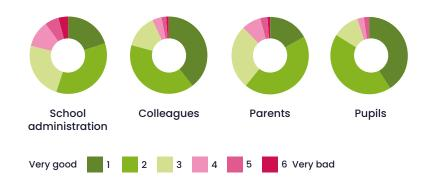
School environment and social relationships at work

School climate



For all staff

How do you currently rate the quality of your relationship with the following stakeholders?



Violence at work

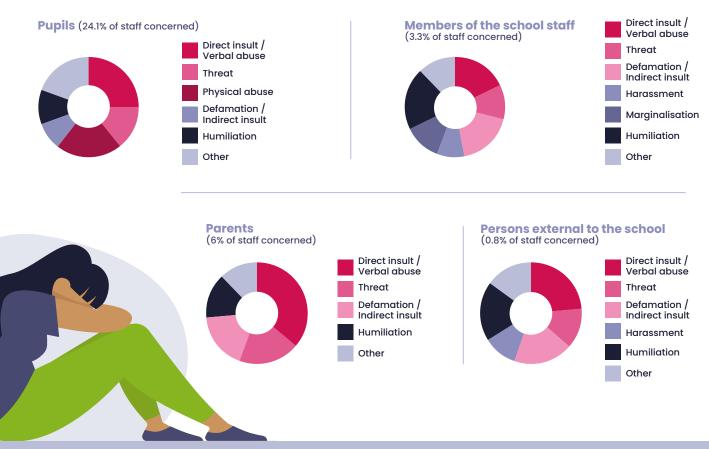
At work, have you witnessed violence in the past 12 months?



Have you been the victim of workplace violence in the past 12 months?



Types of suffered violences according to stakeholders



Social recognition

Social status and job satisfaction

To what extent do you agree or disagree with the following statements? By seniority.

